





Politecnico

The PADME Detector

F. PINNA ON BEHALF OF THE PADME COLLABORATION

22ND PARTICLES AND NUCLEI INTERNATIONAL CONFERENCE - PANIC 2021


Dark Matter Puzzle

Richard Massey *et al* 2010 *Rep. Prog. Phys.* **73** 086901

The abundancy of ordinary matter alone is not enough to explain some astrophysical and cosmological phenomena (gravitational lensing, galaxies rotation velocity, ...)

Dark matter is currently believed to account for **26,8% of the universe mass** (the baryonic matter contribution stops at 4,9%)

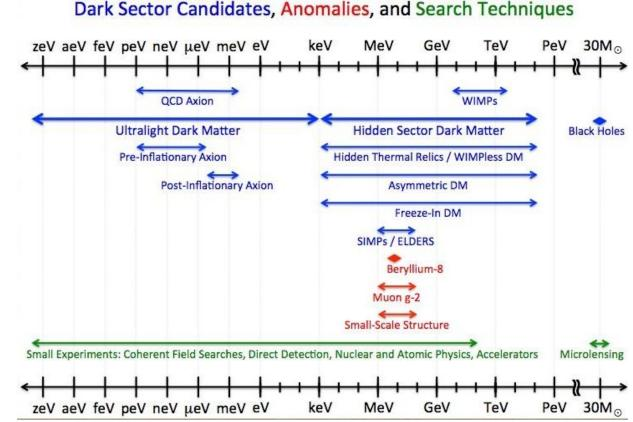
It does not interact with e.m. force, making it extremely **hard to investigate**



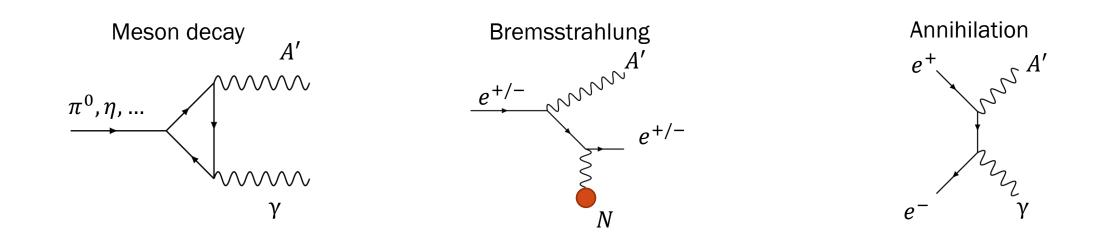
Dark Matter and mediator particles candidates mass may span over a large range

PADME is testing the existance of a **Dark Photon A'** (DP), able to bridge the SM sector with the Dark Sector (DS)

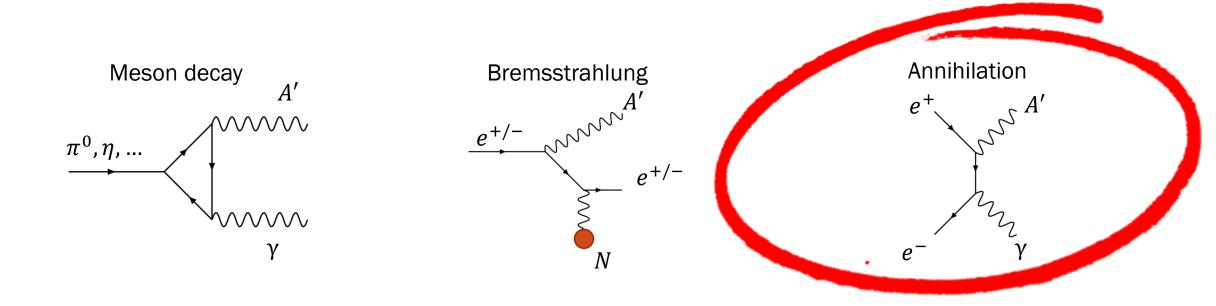
The only assumption is that **A' couples with leptons**



A' can be produced mainly through 3 mechanisms



A' can be produced mainly through 3 mechanisms



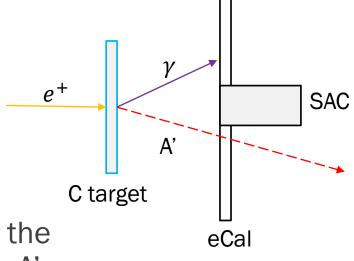
An e^+ beam at E<550 MeV is fired on a 100 μ m thick diamond target to produce a visible photon γ and a dark photon A'

 $e^+e^- \rightarrow \gamma A'$


The **mass of A'** will be indirectly evaluated using the **missing mass** method. Knowing the beam energy and the photon's (measured in eCal), and being the target still, A' mass can be calculated:

$$M_{A\prime}^2 = P_{e^+}^2 + P_{e^-}^2 - P_{\gamma}^2$$

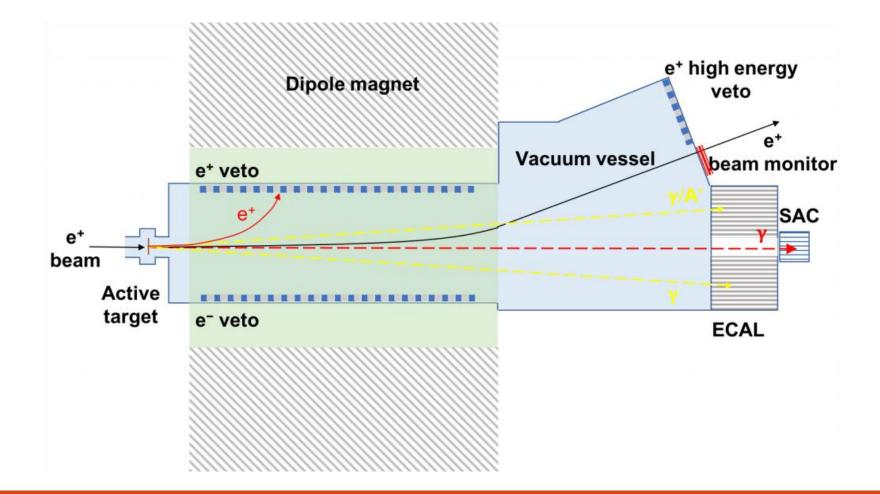
In these conditions, the mass limit is $M_{A'} \leq 23.7$ MeV




The PADME Detector



The PADME Detector



Electron-positron annihilations occur in a 100 μ m thick, 2x2 cm² large, CVD grown **diamond active target**.

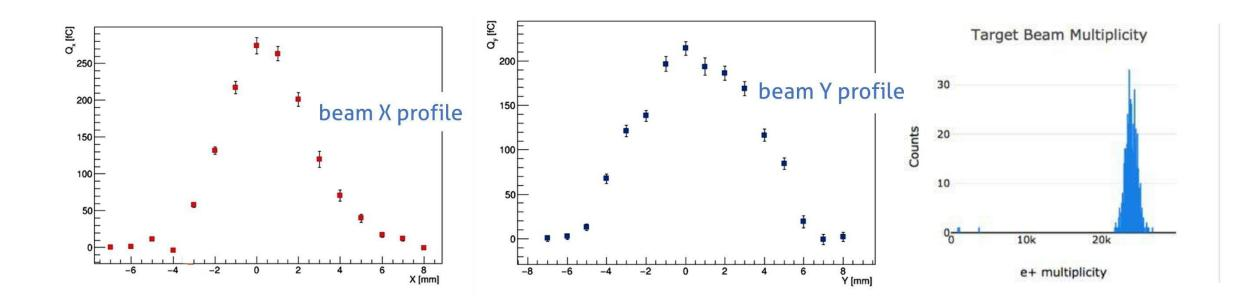


Electron-positron annihilations occur in a 100 μm thick, 2x2 cm² large, CVD grown diamond active target.

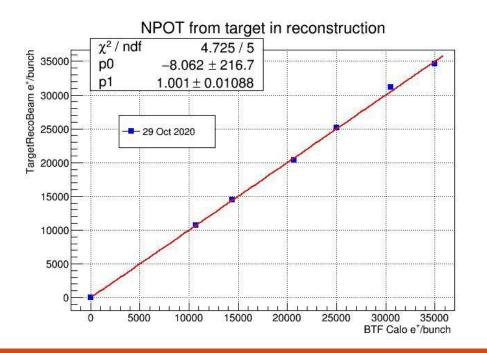
Signals collected by 32 laser made **graphite strips** (16 on the X-axis + 16 on the Y-axis). The strips are 1 mm in pitch and 0,15 mm apart.



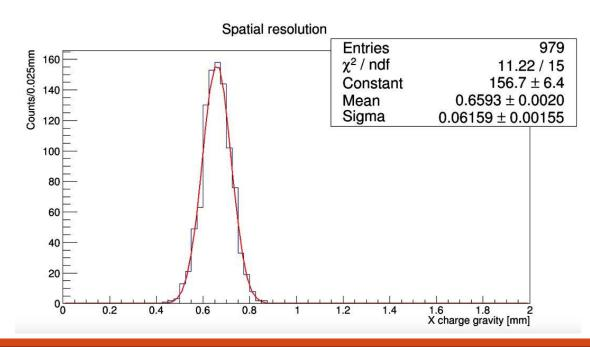
The beam profile and multiplicity are monitored online



The target was designed for 5000 e^+ /bunch, but behaves **linearly** even at 35000 e^+ /bunch (working region 20k-30k e^+ /bunch)



The space **resolution is 0,06 mm** (to PADME's end, interaction point must be known with resolution better than 1 mm)




Mimosa

MIMOSA-28 is a monolithic 19,9x19,2 mm² sensor used to **characterize the beam** properties (position, shape, divergence, angle, ...)

It is a 960x928 pixel array (about **0,9 million pixels**), 20,7 μ m pitch

It is supported by a step motor and a copper cooling frame

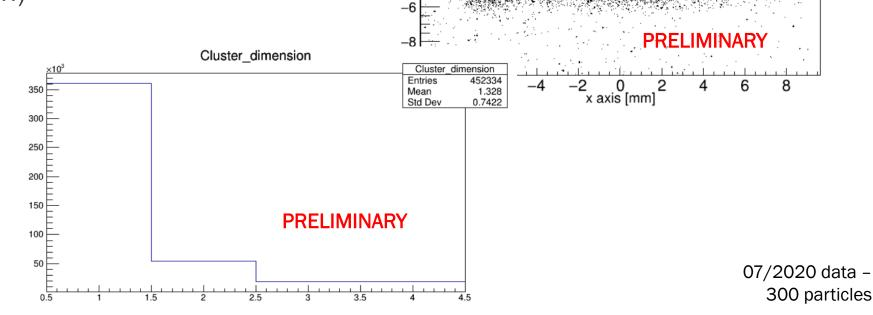


Mimosa

Single point resolution is 3 μ m, the redout time 200 μ s.

It cannot be used with the diamond target (it would degrade the beam)

Best performances with **multiplicity of 1000 particles** per bunch.



hXY

8

axis [mm]

>

-4

hXY

600561 0.8797

-1.454

1.362

1.15

Entries

Mean x Mean y

Std Dev x


Std Dev y

Positron/Electron Vetos

Vetos for e+/e- are located right after the target and on the left of the beam exit (HE positron veto); they are needed to **veto bremsstrahlung events**

96 (e^-) + 90 (e^+) + 16 (HEP) scintillating plastic bars, 1x1x17,8 cm3, coupled with SiPM Hamamatsu S13360

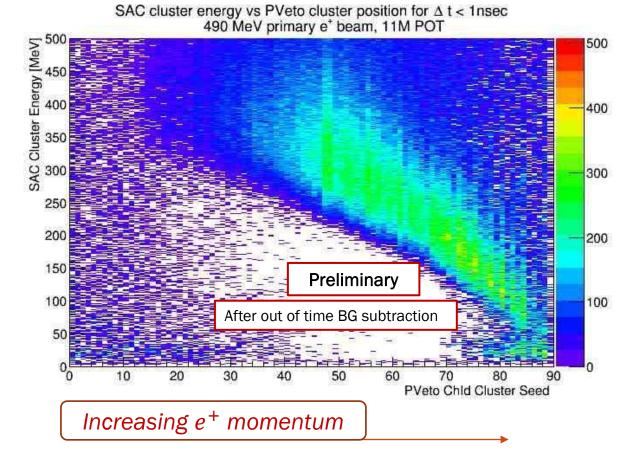
All the vetos are in vacuum (10^{-5} mbar), e^{-} and e^{+} are located inside a magnetic field (0,45 T)



Positron/Electron Vetos

The impact point of a $e^{+/-}$ on the veto provides an **estimate of its momentum** (2% error)

Calibration in time with SAC allows to detect Bremsstrahlung events

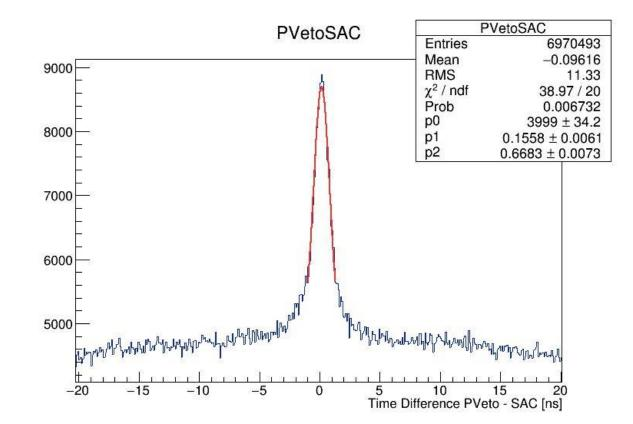


Positron/Electron Vetos

The impact point of a $e^{+/-}$ on the veto provides an **estimate of its momentum** (2% error)

Calibration in time with SAC allows to detect Bremsstrahlung events


Time resolution is 0,7 ns (at most 1 ns required)



Small Angle Calorimeter (SAC)

The Small Angle Calorimeter (SAC) is devoted to collect photons coming from bremsstrahlung events (mainly emitted at small angle)

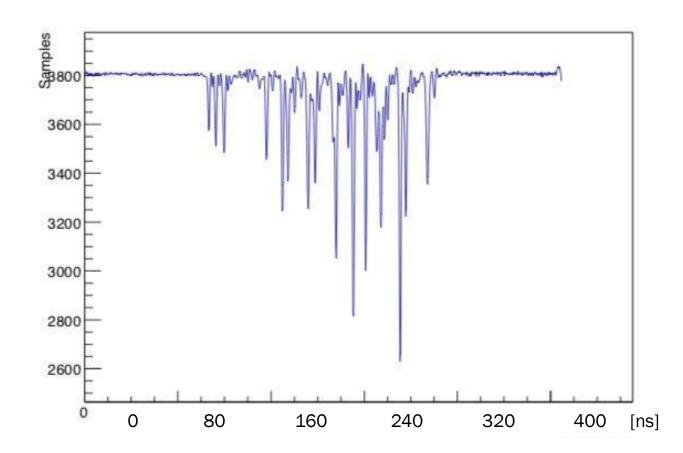
It is a 5x5 assembly of $30x30x140 \text{ mm}^3$ Cherenkov Lead Fluoride (PbF₂) scintillators, coupled with Hamamatsu R13478UV PMT, covering the angle 0 ÷ 18,9 mrad



Small Angle Calorimeter (SAC)

The fast signals (\sim 2 ns) allow to follow the rate of Bremsstrahlung radiation (\sim 100 MHz)

Sampling frequency 2,5 GHz, able to detect about 50 γ /bunch (time resolution = 86 ps)

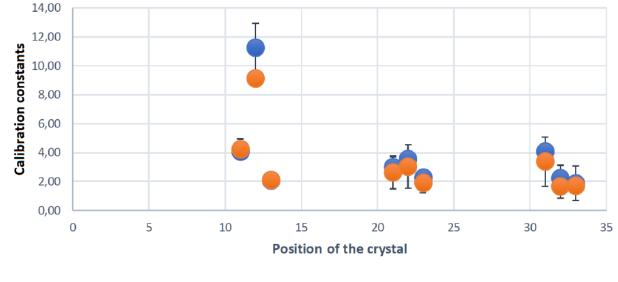


Small Angle Calorimeter (SAC)

The fast signals (~ 2 ns) allow to follow the rate of Bremsstrahlung radiation (~ 100 MHz)

Sampling frequency 2,5 GHz, able to detect about 50 γ /bunch (time resolution = 86 ps)

Calibrated both with beam and cosmic rays




Beam calibration
Cosmic rays calibration

616 Bismuth Germanate scintillator crystals, 21x21x230 mm³, about 300 ns of decay time

Readout thorugh PMT [HZC XP1911]

It's 60 cm in diameter and placed 3,45 m downstream the target, covering an angle within $15 \div 84$ mrad

The central hole $(105 \times 105 \text{ mm}^2)$ hosts the SAC



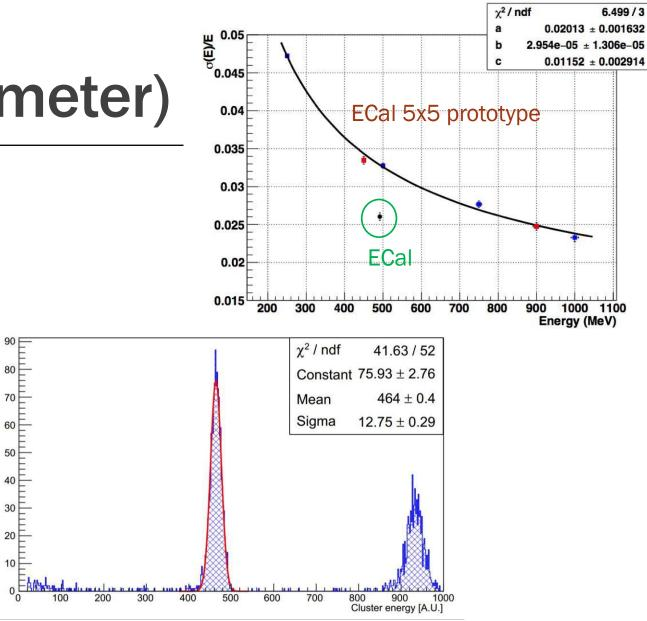
Counts

70 E

20 10

First calibration performed on prototype (5x5 crystals, solid line in plot)

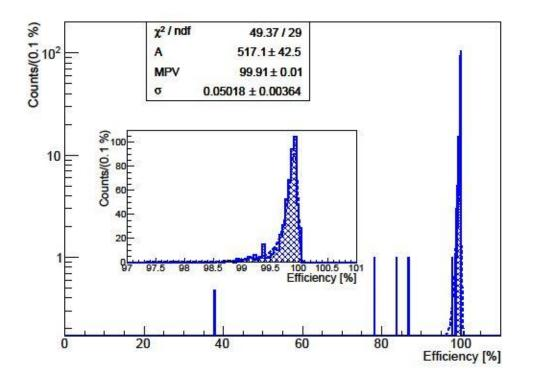
Full calorimeter performs better than the prototype! Energy resolution $\sigma(E)/E \sim 2.7 \%$



First calibration performed on prototype (5x5 crystals, solid line in plot)

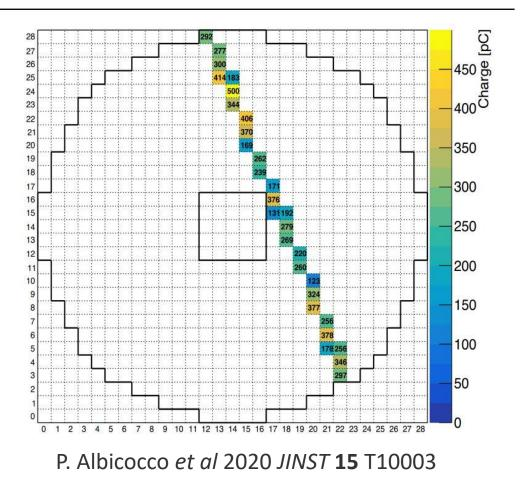
Full calorimeter performs better than the prototype! Energy resolution $\sigma(E)/E \sim 2,7 \%$

Average efficiency close to 100% (4 dead crystals)



Two scintillating plates (coupled to 2 PMTs each) are place above and below the assembly to intercept Cosmic Rays, preventing them to contribute to the background

CR used for online calibration




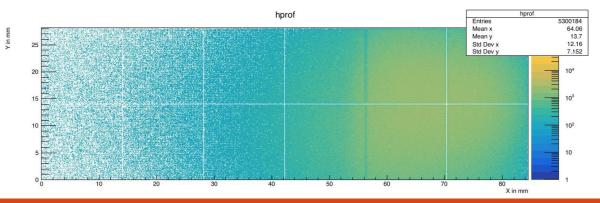
TimePix3

The detector is made of 2x6 sensors; each sensor is a 256 x 256 pixel matrix (55 μ m pitch). The whole detector measures 8,4x2,8 cm²

It collects and monitor the non interacting e^+ , measuring the energy, position and time of each particle

Allows the measurement of beam energy resolution (X rms spot) and divergence (Y rms spot)





Conclusions

The PADME experiment is searching for a few MeV massive Dark Photon A', which could work as a portal between the Dark Sector and the SM Sector by coupling with fermions.

The DP will be produced by annihilation $(e^+e^- \rightarrow \gamma A')$, by bombarding a diamond target with a positron beam. A' mass is then inferred as a missing mass, by measuring the visible photon energy in the calorimeter ECal.

Detectors' performances and background are in the desired range

Improvements on simulations and data analysis are currently ongoing

PANIC Lisbon Portugal Particles and Nuclei International Conference Thank you!

ON BEHALF OF THE PADME COLLABORATION

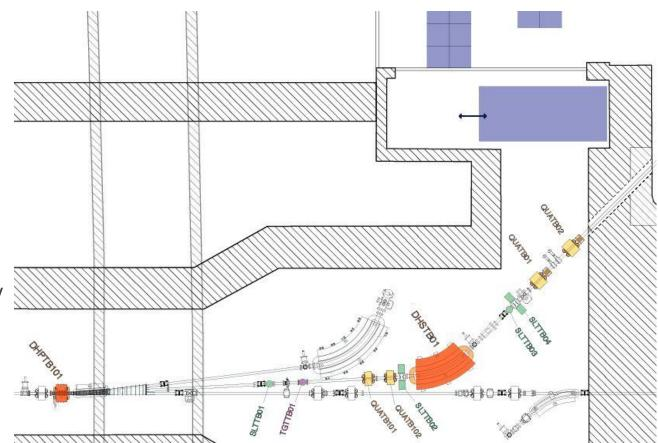
SPARES

BTF Beam line

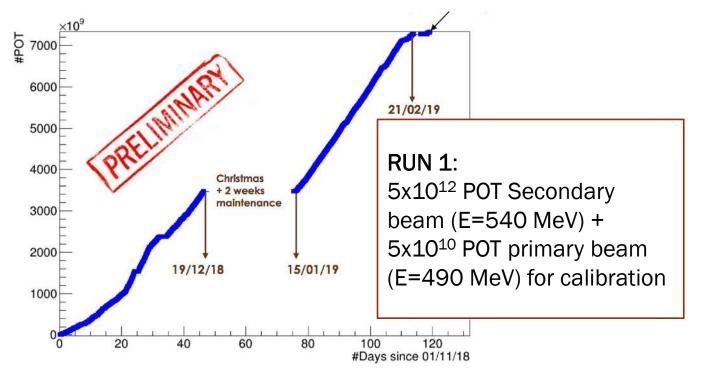
Primary electrons come from a gun and are accelerated up to 800 MeV. Primary positrons come from a converter (W-Re target):

- Hit by electrons at 220 MeV
- Captured positrons accelerated up to 550 MeV

Secondary positron can be produce by a BTF 1.7 XO Cu target. Energy selection collimation on the BTF transfer-line for defining momentum, spot size, and intensity.

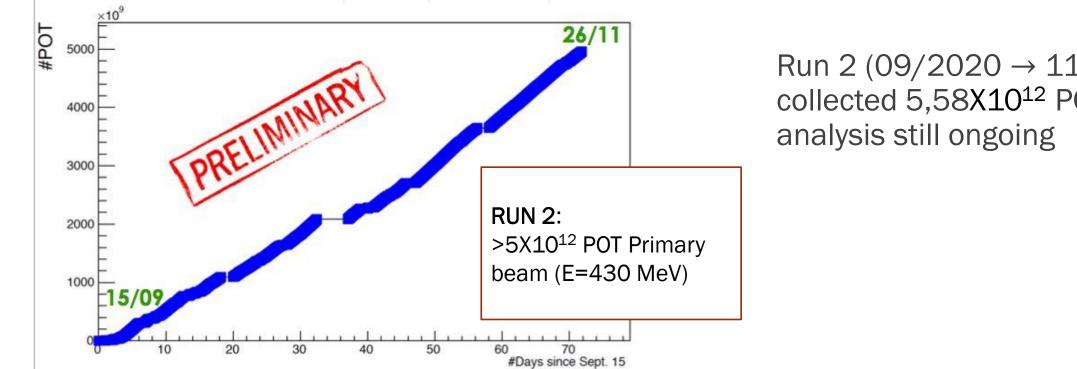


PADME Run 1



Run 1 (10/2018 \rightarrow 02/2019) collected >5X10¹² POT and was devoted to beam optimization, detector calibration, study of the background, and the removal of beam background from data

PADME Run 2



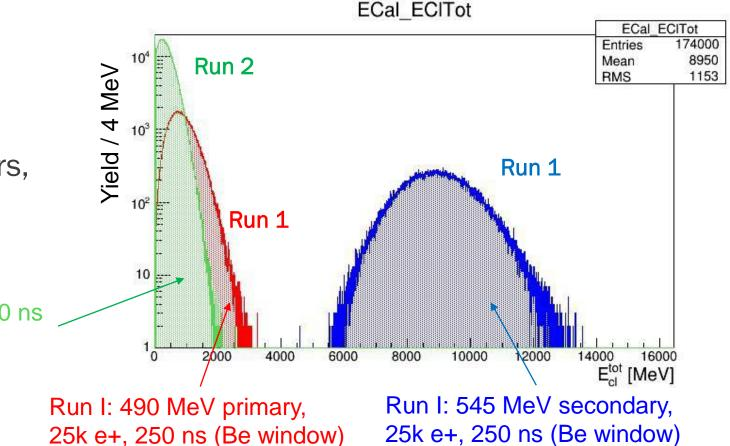
Run 2 (09/2020 \rightarrow 11/2020) collected 5,58X1012 POT, data

Background reduction

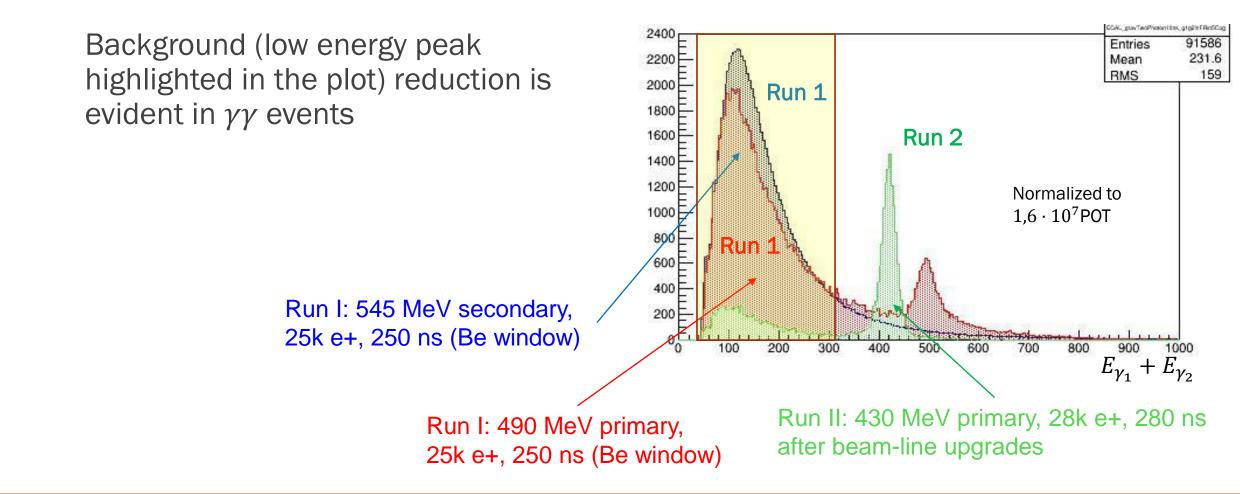
Beamline improvements: mylar window between accelerator and experiment instead of a Be one

Tuning of the beam: new collimators, optimized beam energy

Run II: 430 MeV primary, 28k e+, 280 ns after beam-line upgrades



Background reduction in $\gamma\gamma$



Background reduction in Bremsstrahlung

Reduction of the low-energy plateau; in Run 2 configuration, the peak from $E_{\gamma} + E_{e^+}$ is centered around the beam energy value

